# AQUA<sup>©</sup>: Allergy Questionnaire for Athletes. Development and Validation

MATTEO BONINI<sup>1,10</sup>, FULVIO BRAIDO<sup>1,10</sup>, ILARIA BAIARDINI<sup>1,10</sup>, STEFANO DEL GIACCO<sup>2</sup>, CLAUDIA GRAMICCIONI<sup>3,10</sup>, MASSIMO MANARA<sup>4</sup>, GIULIA TAGLIAPIETRA<sup>5</sup>, ANNA SCARDIGNO<sup>6</sup>, VITTORIO SARGENTINI<sup>7</sup>, MARIO BROZZI<sup>8</sup>, GUIDO RASI<sup>3,10</sup>, and SERGIO BONINI<sup>3,9,10</sup>

<sup>1</sup>Department of Internal Medicine, University of Genoa, ITALY; <sup>2</sup>Department of Medical Sciences, University of Cagliari, ITALY; <sup>3</sup>Italian National Research Council, Institute of Neurobiology and Molecular Medicine (CNR-INMM, ARTOV), ITALY; <sup>4</sup>F.C. Parma Calcio, Parma, ITALY; <sup>5</sup>Brescia Calcio, Brescia, ITALY; <sup>6</sup>Centro Studi di Medicina dello Sport, Università Cattolica del Sacro Cuore, Rome, ITALY; <sup>7</sup>ASL Roma A, Rome, ITALY; <sup>8</sup>A.S. Roma (RomaLab), Rome, ITALY; <sup>9</sup>Department of Internal Medicine, Second University of Naples, ITALY; and <sup>10</sup>Member of GA<sup>2</sup>LEN Unit, ITALY

#### ABSTRACT

BONINI, M., F. BRAIDO, I. BAIARDINI, S. DEL GIACCO, C. GRAMICCIONI, M. MANARA, G. TAGLIAPIETRA, A. SCARDIGNO, V. SARGENTINI, M. BROZZI, G. RASI, and S. BONINI. AQUA®: Allergy Questionnaire for Athletes. Development and Validation. Med. Sci. Sports Exerc., Vol. 41, No. 5, pp. 1034-1041, 2009. Purpose: Despite the high and increasing prevalence of allergic diseases in athletes, allergy diagnostics is not part of the routine medical examination in sports medicine. This study reports the development and validation of an easy and reliable questionnaire for screening allergy in athletes. Methods: AQUA<sup>©</sup> was derived from the European Community Respiratory Health Survey Questionnaire. On the basis of open interviews with team doctors, coaches, and athletes, questions were added about: the type, duration, and intensity of training; exercise-related allergic and infectious symptoms; social habits (smoking); drug and food supplements intake; antidoping regulations. The final version of the questionnaire, made of 25 selected questions, was validated in 128 professional soccer players who underwent accurate history taking, medical examination, skin prick testing, and/or specific IgE determination. On the basis of the correlation with objective allergy (positive skin tests to at least one allergen), questions were scored from 1 to 5 according to their positive likelihood ratio. Results: Skin tests (gold standard for validation) were positive in 46.8% of soccer players. Mean total AQUA<sup> $\odot$ </sup> score was 9.4 ± 7.8 in allergic athletes versus 1.3 ± 2.3 in nonallergic athletes. A total AQUA<sup>©</sup> score of  $\geq$ 5 was shown to have the best positive predictive value for allergy (0.94) with a specificity of 97.1% and a sensitivity of 58.3%. Conclusions: AQUA<sup>©</sup>, produced in 10 European languages, is a validated, easy, and reliable tool for calling attention on the high prevalence of allergy in athletes. Key Words: SOCCER PLAYERS, SPORTS ALLERGY, EXERCISE-INDUCED ASTHMA, EXERCISE-INDUCED BRONCHOCONSTRICTION, UPPER RESPIRATORY TRACT INFECTIONS

A llergic diseases and sensitization are reported to occur in athletes more frequently than in the general population. The prevalence of asthma in athletes is particularly high, reaching values up to 54.8% in winter sports, swimming, and endurance disciplines (7,13,18,27). It is estimated that between 13.3% and 41.0% of athletes suffer from allergic rhinitis (3,26). The numbers may be higher because sensitization to inhalant allergens can be detected by skin prick tests present even in subjects with no clinical symptoms. These subjects may be considered at increased risk for allergic diseases and bronchial hyperreactivity. In fact, when atopy and physical

0195-9131/09/4105-1034/0 MEDICINE & SCIENCE IN SPORTS & EXERCISE<sub>®</sub> Copyright © 2009 by the American College of Sports Medicine DOI: 10.1249/MSS.0b013e318193c663 activity were combined in a logistic regression model, the risk of asthma was 25-fold higher in atopic speed and power athletes, 42-fold greater in atopic long-distance runners, and 97-fold higher in atopic swimmers compared with healthy, nonatopic control subjects (14).

Estimates of the prevalence of allergic diseases in athletes may depend on the diagnostic methods used. However, even in studies using different methodologies, the prevalence of allergic diseases seems to be on the rise. Overall, the prevalence of asthma increased from 9.7% in 1976 to 21.9% in 1996 in the Australian Olympic delegation (from 21.0% to 25.9% in swimmers) (10,15) and from 4.3% in 1984 to 15.3% in 1996 in the US Olympic delegation (22,25).

Despite the high and growing prevalence of allergic diseases in athletes, allergy diagnosis—including specific history taking and clinical or laboratory testing—is often overlooked in sports medicine. At present, in Italy, only pulmonary function tests (PFT) are required as part of the routine examination for determining eligibility to compete. Because athletes often record higher-than-normal PFT values, the results for asthmatic athletes may be confusing—appearing to be within the "normal" range, although, in reality, showing a

1034

Address for correspondence: Sergio Bonini, M.D., CNR-INMM, ARTOV, Via Ugo de Carolis 59, 00136 Rome, Italy; E-mail: se.bonini@gmail.com. Submitted for publication May 2008. Accepted for publication October 2008.

pulmonary deficit on the basis of what is "normal" for an athlete (5). Standard tests for other target organs of allergic disease are rarely done and not required as part of the routine physical.

The diagnosis of allergy should have an important role in the clinical assessment of athletes because allergic disease can have serious consequences on overall health status and quality-of-life as well as on physical performance. Moreover, an accurate diagnosis of allergy and asthma is necessary to develop an optimal management plan for the athlete. This also has to take into consideration safety concerns (20,21) and potential effects on performance (16) of antiallergic and antiasthma medications and follows the recommendations for prohibited substances listed by the World Anti-Doping Agency (23).

This study reports on the development and validation of an easy and reliable questionnaire for screening allergy in athletes.

## METHODS

**AQUA production.** The questionnaire was derived from the European Community Respiratory Health Survey Questionnaire (6,9). On the basis of open interviews with team doctors, coaches, and athletes, the questionnaire was adapted to the target population and some questions were added. These were aimed at defining the type, duration, and intensity of training, identifying the exercise-related allergic and infectious symptoms, and describing the athlete's social habits (smoking in particular) and drug intake (aspects related to antidoping regulations).

**Preliminary testing.** The questionnaire prototype was circulated for comments to some experts (mentioned in the Acknowledgment) and to a representative sport population sample to assess comprehension, consistency, and reproducibility.

**Validation.** The final version of the questionnaire, consisting of 25 selected questions (see Appendix), was administered for validation to 128 professional soccer players from six first-division European teams. The protocol was approved by the Italian National Research Council. Written informed consent was given by all participants, and data collection and handling were conducted in respect of privacy requirements, in accordance with the ethical standards for noninterventional studies and with the Helsinki Declaration.

Soccer players (all males, aged 16–39 yr) were divided in two groups after careful history taking and physical examination on the basis of the positive or negative results of skin prick testing and/or specific IgE determination (Phadiatop; Phadia, Uppsala, Sweden). The two groups were age-matched (mean age was  $23.4 \pm 5.9$  vs  $24.6 \pm 5.5$ yr, respectively). For this article, allergy was defined as a sensitization documented by a positive skin test to at least one allergen and/or positive Phadiatop values. Asthma, exercise-induced bronchoconstriction, rhinitis, conjunctivitis, urticaria, angioedema, atopic eczema, and contact dermatitis, in this article, are called "allergic diseases" independently of the presence of detectable IgE antibodies. Diagnosis of asthma (11), exercise-induced bronchial hyperreactivity (24), rhinitis (2), and anaphylaxis (19) was made according to criteria set by international guidelines.

Skin tests were performed using a European standard panel of allergens and methodology (12). Skin tests were considered positive in the presence of a wheal reaction to allergen  $\geq$ 3 mm after subtraction of the wheal induced by the negative control (extract diluent).

**AQUA score: specificity and sensitivity.** For all questions with a potential value in predicting allergic diseases (from Q. 4 to Q. 16), responses were related to an objective documentation of allergy (positive skin tests and/or specific IgE antibody to at least one allergen). For each of these questions except for Q. 14, which is related to Q. 13 and only included to acquire information on the type of allergen responsible for sensitization, the positive like-lihood ratio (LR+) was calculated on the basis of the formula: LR+ = sensitivity / (1 - specificity). The likelihood ratio for a positive result tells us how much the odds of the disease increase when a test is positive (8).

Each question then received a score on the basis of the value of its LR+ and according to a scale derived from the guidelines for interpreting the LR (Table 1). A total score (AQUA<sup>®</sup> score) was calculated for all soccer players by summing the scores of the individual questions. The total score was used to calculate sensitivity and specificity and to determine the predictive value of the questionnaire.

**Translation and copyright.**  $AQUA^{\odot}$  was first produced in English and then translated to nine European languages and back by two independent translators for each language.  $AQUA^{\odot}$  is protected by an international copyright (Barzanò and Zanardo, October 12, 2007; No. A04405).

## RESULTS

IgE antibodies to at least one or more common inhalant allergens were found in 46.8% of soccer players (60 of 128). A history of asthma was present in 9.3% of allergic subjects, exercise-induced bronchospasm in 11.7%, rhinitis in 19.5%, conjunctivitis in 19.5%, and allergic dermatitis in 17.9%. Nine athletes (7.0%) had food intolerance, and four (3.1%) reported adverse reactions to drugs. Five subjects (3.9%) had documented anaphylaxis. Several subjects had more than one allergic disease. The presence of IgE antibodies was not

| TABLE 1. Score | assigned to | o individual | questions | on the | basis | of their | LR+. |
|----------------|-------------|--------------|-----------|--------|-------|----------|------|
|                |             |              |           |        |       |          |      |

| LR+   | Interpretation                                   | Score |
|-------|--|-------|
| ≥20   | Very large increase in the likelihood of disease | 5     |
| ≥10   | Large increase in the likelihood of disease      | 4     |
| 5-9.9 | Moderate increase in the likelihood of disease   | 3     |
| 2-4.9 | Small increase in the likelihood of disease      | 2     |
| 1–1.9 | Minimal increase in the likelihood of disease    | 1     |
| <1    | No change in the likelihood of disease           | 0     |

#### QUESTIONNAIRE FOR PREDICTING ALLERGY IN ATHLETES

### Medicine & Science in Sports & $\textsc{Exercise}_{\circledast} \quad 1035$

associated with clinical symptoms in 12.5% of subjects with positive skin tests and/or Phadiatop/RAST results. "Allergic diseases" were also present in subjects with no detectable IgE antibodies: asthma in 2.9%, exercise-induced bronchial hyperreactivity in 7.3%, rhinitis in 1.4%, conjunctivitis in 7.3%, dermatitis in 7.3%, and anaphylaxis in 1.4%.

The presence of a running and itchy nose associated with frequent sneezing was determined to be the condition with the highest positive likelihood ratio, followed by a medical diagnosis of allergic disease and then by the "suspicion of allergy" even in the absence of a medical diagnosis (Fig. 1).

Mean total AQUA<sup>©</sup> scores were  $9.4 \pm 7.8$  (range, 0–24) in subjects with IgE antibodies versus  $1.3 \pm 2.3$  (range, 0–11) in subjects without IgE antibodies (Fig. 2). Sensitivity and specificity were calculated at different thresholds of AQUA<sup>©</sup> scores. A score  $\geq 5$  was found to have the best positive predictive value for allergy (0.94) with a specificity of 97.1% and a sensitivity of 58.3%.

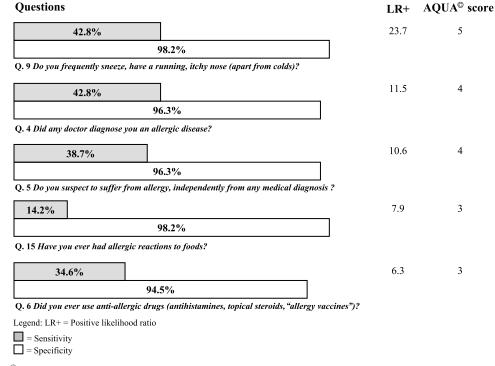
Some athletes (5.4%) reported experiencing recurrent upper respiratory tract infections (URTI) that affected their regular training and performance.

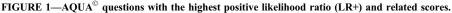
Athletes, in general, were high "drug consumers": 85.7% of subjects in our sample had undergone more than three cycles of drug treatment in the last year (mainly nonsteroid anti-inflammatory drugs (NSAID), antibiotics, and analgesics); 35.1% reported using various medicines in the week before the survey. Almost half of athletes (47.6%) used food supplements (e.g., vitamins, amino acids, creatine), and 10.1% were current smokers.

## DISCUSSION

Sensitization to commonly inhaled allergens was detectable in a high percentage (almost 1 of 2) of the study population of soccer players, supporting previous findings in other elite athletes of various disciplines (3,7,13,18,26,27). The prevalence of sensitization and allergic diseases in athletes reported in epidemiological studies, although high, may be underestimated owing to the lack of routine allergy screening in current sports medicine practice. Several questionnaires are available to screen allergic diseases in the general population, and these can be used for athletes (7). However, these questionnaires are often specific for asthma or rhinitis and not for allergic disorders in general. AQUA<sup>©</sup> is the first validated questionnaire for screening allergy in athletes, which also gathers information on the athletic discipline, intensity of training, and relevant social habits. The questionnaire is a simple, easy-to-use, self-administered tool that permits identification, with a high positive predictive value (0.94), of subjects who require further allergy testing.

The importance of identifying sensitization to common allergens in athletes is supported by the different distributions of asthma, rhinitis, conjunctivitis, dermatitis, and anaphylaxis reported for allergic versus nonallergic athletes. In a young population sample such as athletes, these diseases are often allergic in origin. Therefore, diagnosing allergy may also help with the early identification of mild forms of bronchial obstruction or rhinoconjunctivitis that, although often not reported by athletes, may still influence optimal physical performance.





1036 Official Journal of the American College of Sports Medicine

http://www.acsm-msse.org




FIGURE 2—AQUA<sup>®</sup> scores in allergic (with IgE antibodies) and nonallergic (without demonstrable IgE antibodies) soccer players. A score  $\geq 5$  (*dashed line*) had a positive predictive value for allergic diseases of 0.94 with a specificity of 97.1% and a sensitivity of 58.3%. The AQUA<sup>®</sup> score represents the total score deriving from the sum of scores assigned to individual questions of potential interest for predicting allergic diseases (Q. 4 to Q. 16) on the basis of their positive likelihood ratio. See text (Methods) and Appendix for more details.

The prevalence of URTI in our sample was lower than that reported in other studies (17). However, this should not be considered an irrelevant finding in this young population that is assumed to be "more than healthy." Further research on the relationship between allergy and respiratory infections in athletes is warranted. In addition, though this study did not focus on the medical management and social habits of athletes, the reported high consumption of drugs and food supplements, even when not justified, as well as the high number of smokers among elite soccer players suggest an opportunity for *ad hoc* studies in larger samples of both allergic and nonallergic athletes.

After preliminary testing in a large population of athletes, AQUA<sup>©</sup> was validated in male soccer players. The homogeneity of the selected population sample reduced the variability of responses related to age, sex, and type of sport but should not have influenced validation because an objective "gold standard," that is, documentation of IgE antibodies to common allergens, was also used to prove allergy.

A total AOUA<sup>©</sup> score  $\geq$ 5 was chosen on the basis of the best predictive value for allergy. Despite a high specificity (97.1%) for the presence of allergy, the sensitivity of the questionnaire at this threshold level was not satisfactory (58.3%). This probably reflects the "gold standard" used to prove allergy (i.e., positive skin tests or positive serum IgE antibodies) as opposed to the power of the questionnaire. Not all "allergic diseases" are IgE-mediated, particularly in athletes in whom allergy symptoms of exercise-induced bronchial hyperreactivity, rhinitis, or a red eye may occur in the absence of any detectable sensitization, for example, in relation to various intrinsic or environmental conditions such as chlorine exposure or hyperventilation in cold air (1,4,11). Indeed, the presence of exercise-induced bronchial hyperreactivity, rhinitis, or urticaria in a significant number of athletes with negative skin tests or no IgE antibodies produced a high AQUA<sup>©</sup> score even in some nonallergic subjects (Fig. 2). Depending on the specific targets aims for which the questionnaire is used, a lower threshold of AQUA<sup>©</sup> may be adopted. This will increase its sensitivity but reduce its specificity about IgE-mediated allergy. For instance, a threshold AQUA<sup>©</sup> score  $\geq 3$  would increase the sensitivity of the questionnaire to 70.0% while reducing its specificity to 83.8%.

Interestingly, a positive answer to Q. 9, "*Do you frequently sneeze, have a running, itchy nose*?" alone was found to reach the threshold chosen for a legitimate suspicion of allergy. Should this be confirmed by data on a larger population sample, it would be possible to reduce the number of questions to a few key items that would permit prediction of allergy in athletes with satisfactory specificity and sensitivity.

Data about the prevalence of allergy, obtained with different questionnaires, are often discordant, possibly because of the heterogeneity of instruments used (7). AQUA<sup>©</sup> is available in several languages and may provide a standardized tool allowing aggregation and comparison of data from different population studies. In fact, the questionnaire has been selected to be used in a polycentric study of approximately 2000 athletes from 10 national delegations participating in the Beijing Olympic Games. It is hoped that the results of this study will provide independent evidence of the reproducibility of AQUA<sup>©</sup> in a larger and less homogeneous population sample of athletes.

AQUA<sup>©</sup> was recently adapted to nonprofessional exercisers (AQUE<sup>©</sup>, Allergy Questionnaire for Exercisers). AQUA<sup>©</sup> and AQUE<sup>©</sup> may be useful tools for calling attention to the high prevalence of allergy in exercisers and might provide the initial step toward developing flowcharts for allergy diagnosis and management in sports medicine.

The authors thank the members of the Global Allergy and Asthma Network of Excellence (GA<sup>2</sup>LEN), Sports Allergy Work-Package, and the qualified colleagues who reviewed the questionnaire prototype and provided translation of the questionnaire into different languages: S. Bermon, M. Bresciani, V. Brusasco, G. W. Canonica, K. H. Carlsen, J. Cumminskey, L. Delgado, F. Drobnic, P. Galileo Ballarini, T. Haahtela, G. Kostantinou, M. Kowalski, M. Kurowski, M. Ricci, N. Papadopoulos, T. Popov, and T. Zuberbier.

QUESTIONNAIRE FOR PREDICTING ALLERGY IN ATHLETES

The authors thank the editorial support of the Strategic Pharmaceutical Advisor and its Director of Editorial Services, Judith R. Farrar, Ph.D. The authors also thank the following team doctors for their collaborative work: B. Caruso, F. De Vita, M. Scorcu, and G. E. Senna.

Elisabetta Rea is gratefully acknowledged for her kind assistance for the contribution given to the collection and preparation of the manuscript.

#### REFERENCES

- Anderson SD, Daviskas E. The mechanism of exercise-induced asthma is.... J Allergy Clin Immunol. 2000;106:453–9.
- Bonini S, Bonini M, Bousquet J, et al. Rhinitis and asthma in athletes: an ARIA document in collaboration with GA<sup>2</sup>LEN. *Allergy*. 2006;61:681–92.
- Bonini S, Canonica GW, Haahtela T, Delgado L. Epidemiology of rhinitis and conjunctivitis in athletes. *Eur Respir Mon.* 2005;10(33): 5–9.
- Bonini M, Gelardi M, Bonini M, et al. Non allergic rhinitis in competitive swimmers. In: Abs 2007 AAAAI Annual Meeting. San Diego, February 23–27, 2007. J Allergy Clin Immunol. 2007;119:S163 (640).
- Bonini M, Lapucci G, Petrelli G, et al. Predictive value of allergy and pulmonary function tests for the diagnosis of asthma in elite athletes. *Allergy*. 2007;62:1166–70.
- Burney P, Chinn S. Developing a new questionnaire for measuring the prevalence and distribution of asthma. *Chest.* 1987;91:79S–83S.
- Carlsen KH, Delgado L, Del Giacco S. Diagnosis, prevention and treatment of exercise-related asthma, respiratory and allergic disorders in sports. *Eur Respir Mon.* 2005;33:1–106.
- Deeks JJ, Altman DG. Diagnostic tests 4: likelihood ratios. Br Med J. 2004:329:168–9.
- European Community Respiratory Health Survey II Steering Committee. The European Community Respiratory Health Survey II. *Eur Respir J.* 2002;20:1071–9.
- Fitch KD. Management of allergic Olympic athletes. J Allergy Clin Immunol. 1984;73:722–27.
- Global Initiative for Asthma (GINA) update 2007. From the: Global Strategy for Asthma Management and Prevention [Inter-net]; [cited 2008 Sept 8]. Available from: www.ginasthma.org.
- Heinzerling L, Frew AJ, Bindslev-Jensen C, et al. Standard skin prick testing and sensitization to inhalant allergens across Europe—a survey from the GA<sup>2</sup>LEN network. *Allergy*. 2005:60:1287–300.
- Helenius I, Haahtela T. Allergy and asthma in elite summer sport athletes. J Allergy Clin Immunol. 2000;106:444–52.
- Helenius IJ, Tikkanen I, Sarna S, Haahtela T. Asthma and increased bronchial responsiveness in elite athletes: atopy and sport event as risk factors. *J Allergy Clin Immunol*. 1998;101:646–52.

This study was supported by grants from: the Italian Ministry of Health, Commission for the Vigilance and Anti-Doping Control; the EU-funded Network of Excellence GA<sup>2</sup>LEN-Global Allergy and Asthma European Network (contract no. FOOD-CT-2004-506378); The Italian Ministry of University and Research (MIUR; Prin 2007-2008); and Almirall (unrestricted research grant).

The publication of the paper by  $MSSE_{\textcircled{B}}$  does not represent an endorsement of the questionnaire by the ACSM.

- Katelaris CH, Carrozzi FM, Burke TV, Byth K. A springtime Olympics demands special consideration for allergic athletes. *J Allergy Clin Immunol*. 2000;106:260–6.
- Kindermann W. Do inhaled beta-2 agonists have an ergogenic potential in non-asthmatic competitive athletes? *Sports Med.* 2007;37:95–102.
- 17. Konig D, Grathwohl D, Weinstock C, Northoff H, Berg A. Upper respiratory tract infections in athletes: influence of lifestyle, type of sport, training effort and immunostimulant intake. *Exerc Immunol Rev.* 2000;6:102–20.
- Larsson K, Ohlsén P, Larsson L, Malmberg P, Rydström PO, Ulriksen H. High prevalence of asthma in cross-country skiers. *Br Med J.* 1993;307:1326–9.
- Lieberman P, Kemp SF, Oppenheimer J, Lang DM, Bernstein IL, Nicklas A. The diagnosis and management of anaphylaxis: an updated practice parameter. *J Allergy Clin Immunol.* 2005;115(3):S483–23.
- Martinez FD. Safety of long-acting beta-agonists—an urgent need to clear the air. N Engl J Med. 2005;353:2637–9.
- Salpeter SR, Ormiston TM, Salpeter EE. Cardiovascular effects of beta-agonists in patients with asthma and COPD: a meta-analysis. *Chest.* 2004;125:2309–21.
- 22. Voy RO. The US Olympic Committee experience with experience-induced bronchospasm 1984. *Med Sci Sports Exerc*. 1986;18(3):328–30.
- WADA. The World Anti-Doping Agency Web site [Internet]. *The* 2008 Prohibited List. International Standard [effective January 1, 2008]; [cited 2008 Sept 8]. Available from: www.wada-ama.org.
- Weiler JM, Bonini S, Coifman R, et al. American Academy of Allergy, Asthma & Immunology Work Group report: exerciseinduced asthma. J Allergy Clin Immunol. 2007;119:1349–58.
- Weiler JM, Layton T, Hunt M. Asthma in United States Olympic athletes who participated in the 1996 Summer Games. J Allergy Clin Immunol. 1998;102:722–26.
- Weiler JM, Ryan EJ III. Asthma in United States Olympic athletes who participated in the 1998 Olympic Winter Games. J Allergy Clin Immunol. 2000;106:267–71.
- Zwick H, Popp W, Budik G, Wanke T, Ronscher H. Increased sensitization to aeroallergens in competitive swimmers. *Lung*. 1990;168:11–115.

1038 Official Journal of the American College of Sports Medicine

# APPENDIX

## AQUA<sup>©</sup>

# Allergy Questionnaire for Athletes

Allergic diseases (bronchial asthma; rhinitis; conjunctivitis; eczema, urticaria and dermatitis; allergic and anaphylactic reactions to drugs, foods, and insect venoms; etc.) represent a third millennium epidemic based on their increasing prevalence, particularly in industrialized countries. The high prevalence of these diseases (25–40% of the population) has led the World Allergy Organization to call for specific actions aimed at diagnosis and prevention (www. ginasthma.com; www.whiar.com; www.goldcopd.com).

Studies performed in several national Olympic delegations have shown that allergic diseases occur frequently in elite athletes, with a prevalence of asthma even higher than that recorded in the general population. Moreover, allergic diseases are often associated with infections, particularly of the upper respiratory tract.

Although allergic diseases do not prevent excellence in sports, the lack of diagnosis may influence the quality of competitive physical performance.

The treatment of allergic diseases in athletes should be based on using safe medications that will not affect performance (without side effects on the cardiovascular and nervous system, etc.) and which are permitted by the current anti-doping regulations (www.wada-ama.org).

This survey is part of an international project involving 24 European Centers of Excellence in allergic diseases (www.ga2len.net), which, with the support of the European Community, aims at prevention and treatment of allergy.

Participation in the survey is certainly helpful for the health of athletes. The survey respects privacy needs and does not influence any decision about the identity of participants to sports activity.

| FIRST NAME        |        | SURNAME          |
|-------------------|--------|------------------|
| PLACE OF BIRTH    |        | DATE OF BIRTH    |
| CITY OF RESIDENCE |        | PHONE (optional) |
| WEIGHT            | HEIGHT |                  |
| SPORT             |        | TEAM             |
| CODE              |        |                  |

- 1) How many times a week do you train?
  - [] Up to 3 times
  - [] More than 3 times
- 2) Every training session usually lasts:
  - [] 1–2 hours
  - [] 2-3 hours
  - [] More than 3 hours
- 3) Do you mainly train:
  - [] outdoor
  - [] indoor
- 4) Did any doctor diagnose you an allergic disease?
  - [] No [] Yes
    - If yes, which ones?
    - [] Asthma
    - [] Rhinitis
    - [] Conjunctivitis
    - [] Urticaria
    - [] Eczema
    - [] Drugs allergy
    - [] Food allergy
    - [] Insect venom allergy (bees, wasps)
    - [] Anaphylaxis

5) Do you suspect to suffer from allergy, independently from any medical diagnosis?

[] No

Code

- [] Yes
- 6) Did you ever use anti-allergic drugs (antihistamines, topical steroids, "allergy vaccines")?
- [] No
- [] Yes
- 7) Is there any allergic subject in your family?
- [] No
- [] Yes, mother and father
- [] Yes, mother or father
- [] Yes, other relatives
- 8) Have you frequently red eyes with tearing and itching?[] No
  - [] Yes
- 9) Do you frequently sneeze, have a running, itchy nose (apart from colds)?
  - [] No
  - [] Yes
- 10) Did you ever feel tightness of your chest and/or wheeze?[] No
  - [] Yes

QUESTIONNAIRE FOR PREDICTING ALLERGY IN ATHLETES

- 11) Have you ever had itchy skin eruptions?
  - [] Yes
    - ] 105
- 12) Have you ever had severe allergic or anaphylactic reactions?
  - [] No
  - [] Yes
- 13) Have you ever had shortness of breath, cough and/or itching of the throat following exercise?
  - [] No
  - [] Yes
    - If yes, you have more difficulties:
    - [] At the beginning of the training session
    - [] At the end of the training session
    - [] During the whole training session
- 14) If you suffered from any of the above, did these symptoms occur:
  - [] mainly outdoor
  - [] mainly indoor
  - [] mainly in spring
  - [] mainly in cold or humid conditions
  - [] independently of any environmental condition
- 15) Have you ever had allergic reactions to foods?
  - [] No
  - [] Yes

If yes, do you remember to which food?

- 16) Have you ever had allergic reactions to drugs?
  - [] No
  - [] Yes

If yes, do you remember to which drug?

- 17) Do you know that some drugs for allergic and respiratory diseases are prohibited or under restrictions by the World Anti-Doping Agency (WADA)?
  - [] No
  - [] Yes

If yes, think which substances, you think are included in this category:

- [] Antihistamines
- [] Bronchodilators
- [] Vasoconstrictors
- [] Topical steroids (metered dose inhalers or inhaled powders)
- [] Dermatological steroid preparations
- [] Injected or oral steroids
- 18) Are you afraid that anti-allergic and/or respiratory drugs may worsen your performances or make you infringing anti-doping regulations?
  - [] No
  - [] Yes

- 19) Do you use any foods supplements (vitamins, amino acids, creatine)?
  - [] No
  - [] Occasionally
  - [] Regularly

20) Do you smoke?

- [] No
- [] Yes
  - If yes, how many cigarettes a day?
  - [] Less than 5
  - [] 5–20
  - [] More than 20
- 21) Did you use during the last year the following drugs and how often?

| Drugs                   | Never | 1–3<br>Times | 3–5<br>Times | 5–10<br>Times | More Than<br>10 Times |
|-------------------------|-------|--------------|--------------|---------------|-----------------------|
| Antibiotics             |       |              |              |               |                       |
| Anti-inflammatory drugs |       |              |              |               |                       |
| Drugs for pain          |       |              |              |               |                       |
| Drugs for fever         |       |              |              |               |                       |
| Others                  |       |              |              |               |                       |

22) Did you use any drug during the last week?

[] No

[] Yes

- If yes, which one?
- 23) Do you frequently suffer from upper respiratory infections (pharingitis, bronchitis, colds) or fever?
  - [] No
  - [] Yes

If yes, this infections are more frequent during overtraining periods?

- [] No
- [] Yes

24) Do you suffer for recurrent labial herpes?

- [] Never
- [] 1–3 times per year
- [] More than 3 times per year
- 25) How many times in the last year you could not train because of infections?
  - [] Never
  - [] 1–3 times
  - [] More than 3 times

# AQUA<sup>©</sup> Score

On the basis of their LR+, calculated from experimental data, relevant questions for predicting allergy were scored from 1 to 5. Total  $AQUA^{\odot}$  score may be calculated summing scores assigned to individual questions with a positive answer. A total  $AQUA^{\odot}$  score  $\geq 5$  has a positive predictive value for allergy of 0.94 with a specificity of 97.1% and a sensitivity of 58.3%.

| Question | Sensitivity (%) | Specificity (%) | LR+  | Score |  |
|----------|-----------------|-----------------|------|-------|--|
| Q. 9     | 42.8            | 98.2            | 23.7 | 5     |  |
| Q. 4     | 42.8            | 96.3            | 11.5 | 4     |  |
| Q. 5     | 38.7            | 96.3            | 10.6 | 4     |  |
| Q. 6     | 34.6            | 94.5            | 6.3  | 3     |  |
| Q. 15    | 14.2            | 98.2            | 7.9  | 3     |  |
| Q. 7b    | *               | *               | *    | 3     |  |
| Q. 7c    | 28.5            | 92.6            | 3.8  | 2     |  |
| Q. 7d    | 12.2            | 92.6            | 1.6  | 1     |  |
| Q. 8     | 28.6            | 92.6            | 3.8  | 2     |  |
| Q. 10    | 10.2            | 96.3            | 2.7  | 2     |  |
| Q. 11    | 26.5            | 92.6            | 3.6  | 2     |  |
| Q. 12    | 6.1             | 98.2            | 3.4  | 2     |  |
| Q. 13    | 20.4            | 94.5            | 3.7  | 2     |  |
| Q. 16    | 5.0             | 94.1            | 0.8  | 0     |  |

\*No experimental data is available for this question in the population sample studied (i.e., no positive answers in both athletes and controls). The question was arbitrarily assigned a score of 3 in view of the scores assigned to questions 7c and 7d.